### MAHARAJA RANJIT SINGH PUNJAB TECHNICAL UNIVERSITY

BADAL ROAD, BATHINDA-151001, PUNJAB (INDIA)

(Established By Govt. of Punjab vide Punjab Act No. 5 of 2015 and Approved Under Section 2(f) & 12(B) of UGC) ਕੰਟਰੌਲਰ ਪ੍ਰੀਖਿਆਵਾਂ Controller of Examinations

Ref. No : MRSPTU/CoE/1313 Date: <u>04/12/2024</u>

### **NOTICE**

# Sub: - Schedule and Instructions for filling examination forms for Dec-2024 (for 2024 admitted regular students)

### 1<sup>st</sup> Semester & 3<sup>rd</sup> Semester (LEET)

Regular and Reappear examination forms for end semester university examination Dec-2024 for 2024 batch admitted students shall be filled online at **www.mrsstuexam.com** as per the following schedule:

S.	<b>Description</b> Dates			Payment	Fee		
No.	(fees @ Rs. 2000/- per sem.)	From	To	reconciliation	Deposition		
1.	Filling & locking of examination forms without late fees	05/12/2024	13/12/2024	14/12/2024	Fee shall be deposited online		
2.	<b>Filling &amp; locking</b> of examination forms with late fees of Rs. 1000/- per form	15/12/2024	16/12/2024	17/12/2024			
3.	<b>Filling &amp; locking</b> of examination forms with late fees of Rs. 2000/- per form	18/12/2024	19/12/2024	20/12/2024	directly by the students		
4.	<b>Filling &amp; locking</b> of examination forms with late fees of Rs. 5000/- per form	21/12/2024	26/12/2024				

### **Important Points**

- No form filling shall accepted on the date of payment reconciliation.
- Admit cards shall be generated through software by the concerned HOD. The Admit card can be generated as soon as the student locks the examination form. HOD must ensure the generation of admit card before the start of examination.
- No student shall be allowed to appear in examination without valid admit card.

### INSTRUCTION FOR FILLING OF FORMS

- 1. Up-gradation of students, filling of elective subjects and filling of groups are compulsory before the online filling of examination forms.
- 2. The examination form (Regular) of student will be filled directly by the student in his MRSPTU login ID. The payment can be made in any mode preferably through net banking / debit card / credit card.
- 3. If the payment is a success then student must lock the exam form and can take a printout of the same.
- 4. If the payment is deducted from the student account but the form does not get locked then the student shall wait for 24 hours. He shall login again and click on tab **Examination** → **Payment** history → Verify the fees to lock the form.
- 5. If the student has filled and locked the form but he/she wants to modify the same, then the following procedure is to be adopted.
  - a) For Regular forms

**Ph. No.:** +91-87250-72333, **Fax:** +91-164-2280164, **Website:** www.mrsstu.ac.in, **E-mail id:** coemrs@mrsptu.ac.in

### ਮਹਾਰਾਜਾ ਰਣਜੀਤ ਸਿੰਘ ਪੰਜਾਬ ਟੈਕਨੀਕਲ ਯੂਨੀਵਰਸਿਟੀ ਬਾਦਲ ਰੋਡ, ਬਠਿੰਡਾ–151001, ਪੰਜਾਬ (ਭਾਰਤ)



### MAHARAJA RANJIT SINGH PUNJAB TECHNICAL UNIVERSITY

BADAL ROAD, BATHINDA-151001, PUNJAB (INDIA)

(Established By Govt. of Punjab vide Punjab Act No. 5 of 2015 and Approved Under Section 2(f) & 12(B) of UGC) ਕੰਟਰੌਲਰ ਪ੍ਰੀਖਿਆਵਾਂ Controller of Examinations

- ➤ Upto 19/12/2024 the student can unlock the form from his ID and make the necessary correction and again lock the form. Correction fees of Rs. 1000/- shall be charged every time the form is unlocked.
- After 19/12/2024, the student shall mail his request to **supportexam@mrsptu.ac.in** and the required correction shall be done after completing the required documentation online as shall be directed on the mail.
- 6. Once the admit card is generated by concerned HOD, it can be downloaded by the student in the MRSPTU login ID.
- 7. Student shall take a print out of the admit card and get it signed & stamped by concerned HOD to appear in the examination.
- 8. In case of any clarification / problem, please contact on Mobile No. **7889146422** and/or email at **supportexam@mrsptu.ac.in**

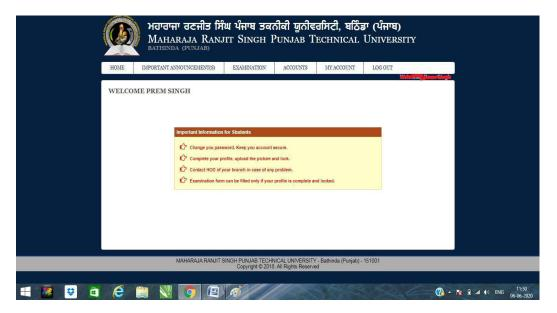
Controller of Examination MRSPTU, Bathinda

<u>C.C</u>: -Prof. Incharge (Accounts Branch) MRSPTU, Bathinda

# **STEPS FOR FORM FILLING BY STUDENTS**

## (For Correction examination form only Regular)

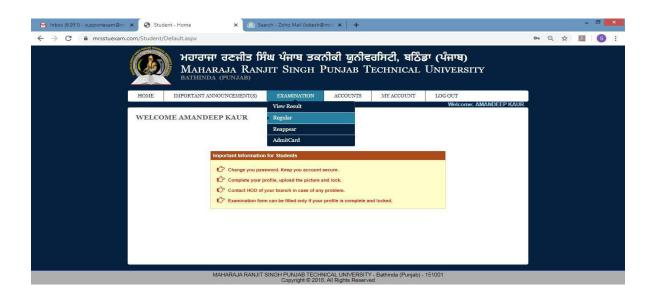
1. Open website www.mrsstuexam.com and login in Student id.



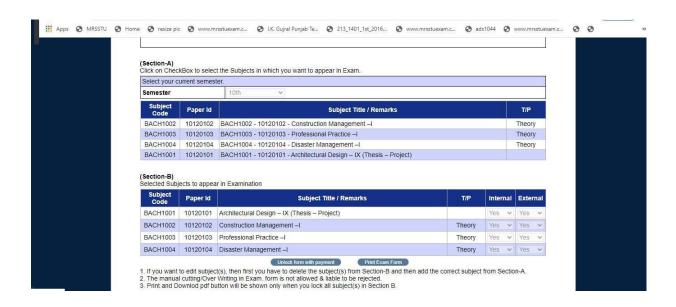
2. On the header menu, move your mouse pointer to Examination.



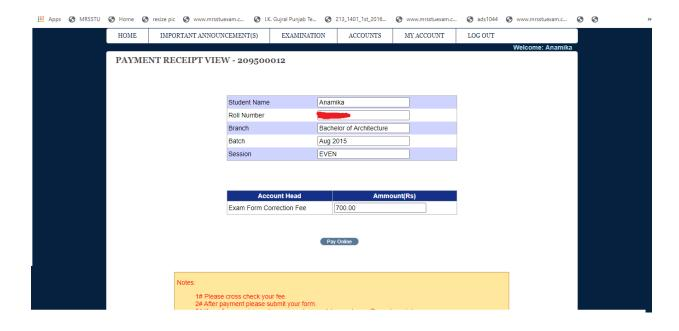
3. Click on Regular exam form.



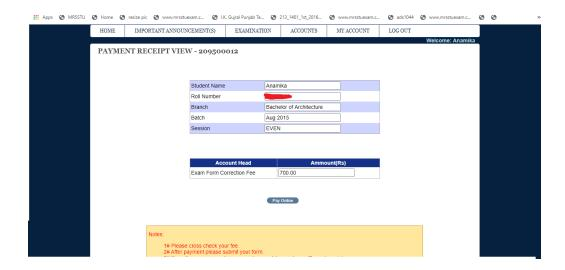
4. Click on Unlock from with payment.



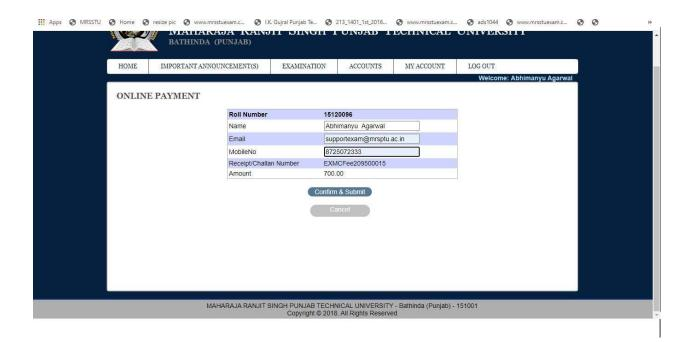
### 5. View Payment receipt.



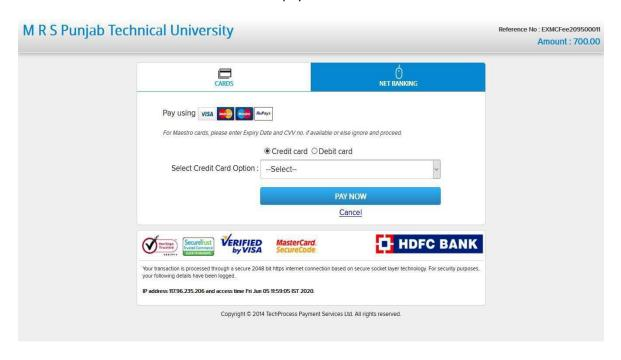
### 6. Click on Pay online.



7. Fill correct detail and click on confirm & submit button.



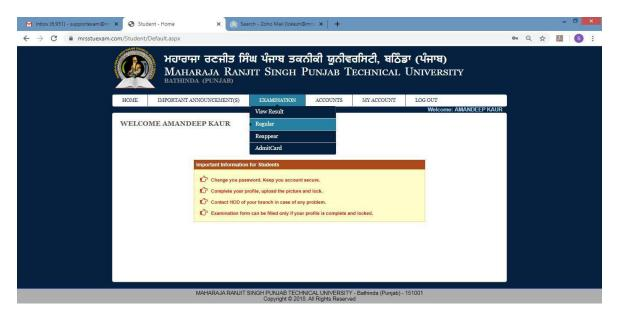
8. Fill correct Bank Detail and click "pay now".



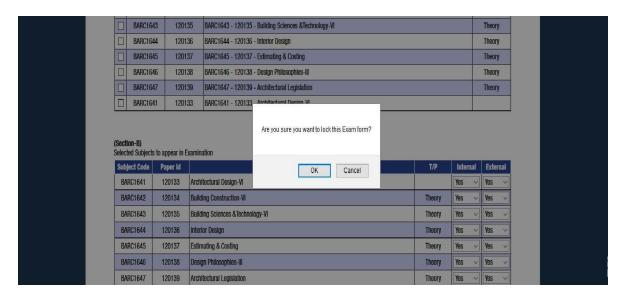
9. After payment, view showing message "payment is successfully paid".

	ਮਹਾਰਾਜਾ ਰਣਜੀਤ ਸਿੰਘ ਪੰਜਾਬ ਤਕਨੀਕੀ ਯੂਨੀਵਰਸਿਟੀ, ਬਠਿੰਡਾ (ਪੰਜਾਬ) Maharaja Ranjit Singh Punjab Technical University Bathinda (Punjab)									
	HOME	IMPORTANT ANNOUS	NCEMENT(S)	EXAMINATIO	N ACCOUNTS	MY ACCOUNT	LOG OUT	elcome:		
	ONLIN	E PAYMENT - SUC	CCESS				W	elcome:		
	Your payment is successfully paid. Please keep printout of this receipt for future reference.					int for future reference				
	tour payment is successiumly part. Freese keep printout of this teocept for future					ipt for future reference.				
			Transaction Ref N	lumber	EXMCFee209500011		1			
			Amount		700.00					
			Bank Ref Number Transacton Time		NA 05-06-2020 11:59:49					
			Status		0392					
					· · · · · · · · · · · · · · · · · · ·					
	Student Info									
			Roll Number							
			Student Name Branch							
			Batch		Aug 2015	R				
			20510(0)()		Print					
					Fillit					
	<u> </u>									
MAHARAJA RANJIT SINGH PUNJAB TECHNICAL UNIVERSITY - Bathinda (Punjab) - 151001  Copyright © 2018. All Rights Reserved										
				0.00.00						

10. After that, Click to Regular exam form.



11. Click on lock exam form.



### 12. Print on Examination form.



#### **NOTES:**

- Student's profile should be locked to generate Examination form.
- ➤ Elective Subject or Subject from Semester Groups will only be listed in Admit card/Exam Form if subject has been selected in Subject Selection Module by HOD for that particular student.

### > Regular Examination Form

- Important Instructions.
- . Please fill the form carefully.
- . Once the form is filled, payment made and form is locked, correction shall be allowed only after payment of the correction fees of Rs. 1000/-

### Reappear Examination Form

- Important Instructions.
- . Please fill the form carefully.
- Once payment is made and the exam form is locked, no correction is allowed.

### Payment

- . Please check all the details in the examination form (Regular or Reappear) before making the payment.
- In case of any problem with the Examination form, send us email at supportexam@mrsptu.ac.in.